

## **Manual Dispensing System**

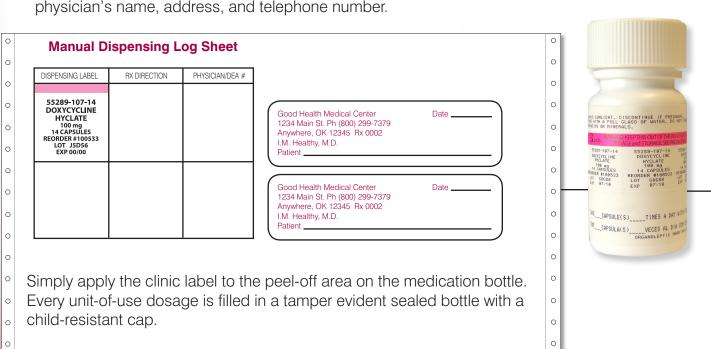
This Easy-To-Use system, as the name implies, is preprinted with the medication name, strength, quantity, warnings and fill-in the blank directions. The PD-Rx Manual Dispensing System was designed by physicians and pharmacists to be as simple and trouble-free as possible. The PD-Rx pre-printed labeling system makes dispensing as quick as writing a prescription.

The bottle label has three peel-off tabs:



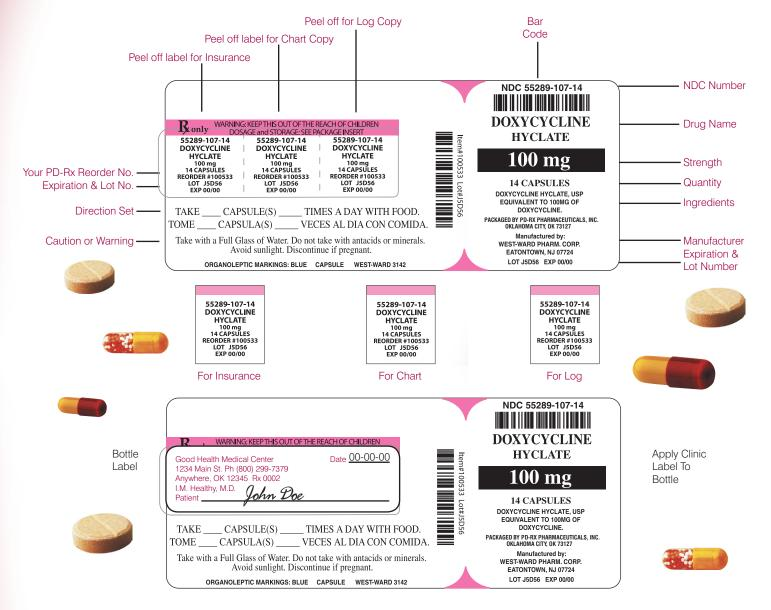
- 1. Insurance Claim
- 2. Patient Chart
- 3. Prescription Log

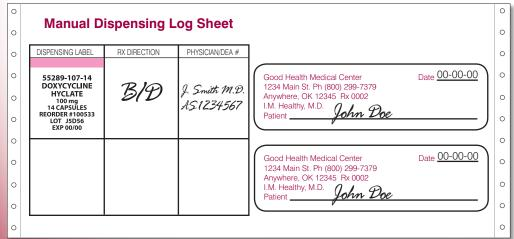
The clinic labels on the log sheet are consecutively numbered for easy prescription tracking of the Rx number. The clinic label from the manual log sheet is also custom printed with the physician's name, address, and telephone number.





## Manual Dispensing System: How It Works





## **Directions:**

- 1. Place a product description label from each bottle on this log.
- 2. Complete the clinic label and affix to each prescription bottle.
- 3. Retain this log sheet as a permanent record.
- 4. Print firmly on each label.

To place an order or for additional information: 1-800-299-7379